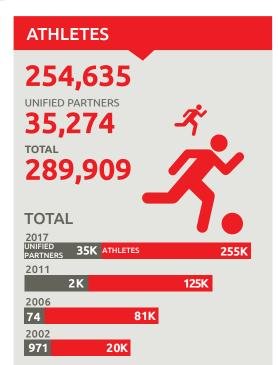
2017 REGION REACH REPORT SUMMARY

SPECIAL OLYMPICS AFRICA





COMPETITIONS 14,479

UNIFIED 6.570



VOLUNTEERS 29,588

YOUTH 7,269

COACHES 25.596



REGIONAL FOOTPRINT

40 COMPETITIONS / DAY

2 COMPETITIONS / HOUR

NATIONAL PROGRAMS

COUNTRIES

YOUTH LEADERSHIP

YOUTH LEADERS (AGE 8-25)

882

2016-2017 CHANGE +46.3%



HEALTH PROGRAM

HEALTHY ATHLETES CLINICS

157

ATHLETE SCREENINGS 22,933

2,309

HEALTHY COMMUNITIES

RECOGNIZED PROGRAMS



ATHLETE LEADERSHIP

ATHLETE LEADERS

FEMALE 42.5%

2016-2017 CHANGE -8.47% -69



MALE

57.5%

FAMILY LEADERSHIP

FAMILY LEADERS

888

2016-2017 CHANGE +53.6%

+310

REGISTERED FAMILY MEMBERS

UNIFIED SPORTS

TOTAL TEAMMATES

86,154

50,880

UNIFIED PARTNERS

35,274

2016-2017 CHANGE +14.7% +11,033

PROGRAM LEADERS

PROGRAMS WITH PAID LEADERSHIP

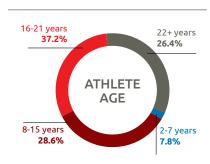
ATHLETE

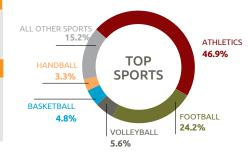
GENDER

STAFF WITH INTELLECTUAL DISABILITIES

NUMBER OF PAID

NUMBER OF UNPAID STAFF WITH ID





TOTAL YOUTH TEAMMATES

59,689

36,945

UNIFIED PARTNERS 22,744

2016-2017 CHANGE +19.2%

+9,627

YOUNG ATHLETES 11,917