

Tennis Sport Rules







TABLE OF CONTENTS

1.	GOV	/ERNING RULES	3
2.	OFF	ICIAL EVENTS	3
	2.1	Individual Skills Competition	3
	2.2	Singles	3
	2.3	Doubles	3
	2.4	Mixed Doubles	3
	2.5	Unified Sports® Doubles	3
	2.6	Unified Sports Mixed Doubles	3
	2.7	Unified Team Tennis	3
3.	RUL	ES OF COMPETITION	3
	3.1	Divisioning	3
	3.2	Match play	3
	3.3	No-Ad Scoring	4
	3.4	Coaching	4
	3.5	Place Tie-Breakers	4
	3.6	Unified Sports Doubles	5
	3.7	Unified Team Tennis Event	5
	3.8	Individual Skills Competition – Level 1 – Comprised of 7 Skill Tests	6
4.	LEV	ELS	9
5.	ITN /	ASSESSMENT FORM 1	3







1. GOVERNING RULES

The Official Special Olympics Sports Rules for Tennis shall govern all Special Olympics competitions. As an international sports program, Special Olympics has created these rules based upon International Tennis Federation (ITF) Rules for tennis found at http://www.itftennis.com/. ITF or National Governing Body (NGB) rules shall be employed except when they are in conflict with the Official Special Olympics Sports Rules for Tennis or Article I. In such cases, the Official Special Olympics Sports Rules for Tennis shall apply.

Refer to Article 1, http://media.specialolympics.org/resources/sports-

<u>essentials/general/Sports-Rules-Article-1.pdf</u>, for more information pertaining to Codes of Conduct, Training Standards, Medical and Safety Requirements, Divisioning, Awards, Criteria for Advancement to Higher Levels of Competition, and Unified Sports.

2. OFFICIAL EVENTS

The range of events is intended to offer competition opportunities for athletes of all abilities. Programs may determine the events offered and, if required, guidelines for the management of those events. Coaches are responsible for providing training and event selection appropriate to each athlete's skill and interest.

The following is a list of official events available in Special Olympics.

- 2.1 Individual Skills Competition
- 2.2 Singles
- 2.3 Doubles
- 2.4 Mixed Doubles
- 2.5 Unified Sports® Doubles
- 2.6 Unified Sports Mixed Doubles
- 2.7 Unified Team Tennis

3. RULES OF COMPETITION

- 3.1 Divisioning
 - 3.1.1 An athlete shall be divisioned based off ITN Number and ITN final score from ITN Assessment Form.
 - 3.1.2 An ITN Assessment Form must be submitted for each athlete with the registration packet for the event.
 - 3.1.3 The ITN Assessment Form is provided in Section D of the Official Special Olympics Sports Rules for Tennis.
- 3.2 Match play
 - 3.2.1 A match will consist of one of the following.
 - 3.2.1.1 Two Tie Break short sets using no-ad scoring with a 10 point match tie break to decide the match. In a short set, the first player/team who wins four games wins that set, provided there is a margin of two games over the opponent(s). If the score reaches four games all, a 7-point tie-break game shall be played. When the score in a match is one set all, one 10-point tie-break game shall be played to decide the match. This tie-break game replaces the deciding final set.







- 3.2.1.2 Two full 6 game tie break sets using no- ad scoring with a 10 point match tie break to decide the match. In a 6 game set the first player/team to win six games wins that "Set", provided there is a margin of two games over the opponent (s). A 7-point tie-break shall be played at six games all. When the score in a match is one set all, one 10-point tie-break game shall be played to decide the match. This tie-break game replaces the deciding final set. Not recommended for athletes with an ITN higher than 6..
- 3.2.1.3 In the two tie break 4 game or 6 game sets, there will be a threeminute rest period prior to the deciding 10-point tie-break.
- 3.2.1.4 The No-Ad scoring system will be used for all match play. The No-Ad procedure is simply what the name implies: The first player to win four points wins the game, with the seventh point of a game becoming a game point for each player.

3.3 No-Ad Scoring

- 3.3.1 Singles Matches
 - 3.3.1.1 The receiver has the choice of advantage court or deuce court, the service on the seventh point, is to be delivered to the nominated court.
- 3.3.2 Doubles Matches
 - 3.3.2.1 The receiving pair has the choice of advantage court or deuce court, the service on the seventh point, is to be delivered to player playing in the nominated court.
- 3.3.3 Mixed Doubles Matches
 - 3.3.3.1 The player of the same gender as the server shall receive the deciding point. i.e. male to male or female to female.
- 3.3.4 Unified Doubles Matches
 - 3.3.4.1 The service on the seventh point is to be delivered athlete to athlete or partner to partner.
- 3.3.5 Score Calling
 - 3.3.5.1 The score calling may be either in the conventional terms or simple numbers, i.e., "zero, one, two, three, game."
- 3.4 Coaching
 - 3.4.1 One designated Special Olympics coach may sit on court, (off the playing surface, in a chair located at the net post next to the umpire's chair) and may coach a player when the players change ends at the end of every odd game and during the three-minute rest period prior to the deciding tie-break, and not during a tie-break game. Changes of ends must be completed within 90 seconds.
- 3.5 Place Tie-Breakers
 - 3.5.1 When two or more athletes or teams have the same final point score, the tie shall be broken as follows.
 - 3.5.1.1 First: the fewest number of sets lost in all matches
 - 3.5.1.2 Second: the most games won in all matches
 - 3.5.1.3 Third: the fewest number of games lost in all matches
 - 3.5.1.4 Fourth: (other than for teams) head to head results







- 3.6 Unified Sports Doubles
 - 3.6.1 Each Unified Sports doubles team shall consist of one player with an intellectual disability and one player without an intellectual disability, who have similar skills as defined by their New ITN Rating and ITN total score.
 - 3.6.2 Each team shall determine their own order of service and selection of courts (ad or deuce).
 - 3.6.3 If teammates are individually rated at different levels the team must compete at the level of the highest rated teammates.
- 3.7 Unified Team Tennis Event
 - 3.7.1 Special Olympics Unified Team Tennis program rules are governed by ruling body ITF (International Tennis Federation) and Special Olympics Tennis Rules.
 - 3.7.2 Unified Team Composition: Unified Tennis teams are composed of Unified doubles teams. Unified doubles team are comprised of one athlete with intellectual disabilities and one athlete without intellectual disabilities and who have similar skills, as defined by their rating score, and similar age.
 - 3.7.3 Individual Rating All tennis players will be rated on the ITN Assessment Form. When assembling a Unified doubles team, the athlete and Unified partner need to be as closely aligned in ability as possible. Players either should have the same ITN final number (Player A and Player B have an ITN 8) or they shall play on the level of the highest ITN number (Player A has an ITN 9 level 3 and Player B has an ITN 8 level 4, the team will compete in level 4, ITN 8).
 - 3.7.4 Roster Sizes: Unified Team rosters consist of a minimum of 3 Unified doubles and a maximum of 6 Unified doubles teams. (Ex. A Unified Team's 3 doubles pairings should consist of: 1 Level 2, 1 Level 4 and 1 Level 5 if possible).
 - 3.7.5 Competition: Competition may be head to head or an Invitational with many teams. During head-to-head competition, both schools, agencies or clubs, field the same number of doubles teams of the same Level and similar rating.
 - 3.7.6 Formation of Team Divisions: During competition, Unified Tennis teams are divisioned based on Level and doubles team rating (combined individual rating scores). Tournament Directors pair like level and rating for competition.
 - 3.7.7 Scheduling Doubles Matches: When scheduling matches for a competition, doubles teams of similar ability levels and with similar rating scores need to play each other.
 - 3.7.8 Use of Designated Tennis Balls and Court Sizes for Competition: The ITN final score and ITN final number of doubles teams determine what type of tennis ball must be used in competition as well as the size of the court. A doubles team rating score is the combined score of the two players (i.e. Player A is a 4 and Player B is a 5 giving their doubles team a rating score of 9). Following are the requirements:
 - 3.7.8.1 Unified Team Level 5: Doubles teams with a *an ITN 9* must use a regulation yellow tennis ball on 78' court.
 - 3.7.8.2 Unified Team Level 4: Doubles teams with a *an ITN 8,7,6 or higher levels* must use a 25% lower compression ball (yellow ball with green dot) and play on a 78' court.





- 3.7.8.3 Unified Team Level 2: Doubles teams with an ITN 10 will play their matches on a 42' court (service boxes only) and use a red ball.
- 3.7.9 Substitutions: None are allowed for a doubles team during a match. If either player of a doubles team is unable to complete the match, his/her doubles team will forfeit.
- 3.7.10 Competition Formats: Following are the competition formats to be used which are based on the number of players on both teams. When one team has more players than the opposing team, those additional players compete in an exhibition singles match. *Example: Example 1: Teams A and B have 4 players (2 athletes and 2 unified partners).* Competition is 4 matches and counts one point for each win. First match athlete A from Delegation One with athlete A from Delegation Two. Second match athlete B from Delegation One with athlete B from Delegation One with athlete A from Delegation One with unified double A from Delegation One with unified double A from Delegation Two. Fourth match unified double B from Delegation One with unified double B from Delegation Two. if teams are tied, a 5th match will be played with traditional double from Delegation One with traditional double from Delegation Two. Example 2: Team A has 6 players and Team B has 8 players. Team B's two additional players play a singles exhibition match.

Each team has:

- 3.7.10.1.1 4 players: 2 singles and 2 doubles scoring matches
- 3.7.10.2 6 players: 3 Doubles scoring matches
- 3.7.10.3 8 players: 4 Doubles scoring matches
- 3.7.10.4 10 players: 5 Doubles scoring matches
- 3.7.10.5 12 players 6 Doubles scoring matches
- 3.7.11 Match Play Format: A match consists of the best 2 out of 3 short sets. The No-Ad scoring system will be used.
 - 3.7.11.1 When a rain or time delay occurs, one 6 game may be used instead:
 - 3.7.11.1.1 In a 1 set match, the team that wins 6 games by a margin of 2 games wins the set.
 - 3.7.11.1.2 At 6 games all, a 10 point tie break is played.
 - 3.7.11.1.3 No-Ad scoring will be used.
- 3.8 Individual Skills Competition Level 1 Comprised of 7 Skill Tests
 - 3.8.1 Level 1 ball is the red ball within a 42' court (service boxes only)
 - 3.8.2 Forehand Volley
 - 3.8.2.1 The athlete stands approximately one meter from the net with the feeder on the other side of the net, positioned halfway between the service line and the net. Each athlete is given five attempts to hit a ball safely over the net. The feeder underhand tosses each ball to the athlete's forehand side.
 - 3.8.2.2 The athlete scores 5 points for hitting into the service box into either service box.
 - 3.8.3 Backhand Volley
 - 3.8.3.1 Same as forehand volley except feeder sends the balls to athlete's backhand side.







- 3.8.3.2 Each athlete is given five attempts.
- 3.8.4 Forehand Groundstroke
 - 3.8.4.1 The athlete stands one meter behind the center (T) of the service line. The feeder is on the other side of the net, positioned half way between the service line and the net, underhand tosses the ball so it bounces once before reaching the athlete's forehand side. Each athlete is given five attempts.
 - 3.8.4.2 The athlete scores five points for hitting into either service box
- 3.8.5 Backhand Groundstroke
 - 3.8.5.1 Same as forehand groundstroke except the feeder sends the ball to the athlete's backhand side. Each athlete is given five attempts.
- 3.8.6 Serve Deuce Court
 - 3.8.6.1 Each athlete is given five attempts to hit a legal serve from the right court to the deuce service box. A ball landing in the correct service box will count 10 points. A zero (0) score is recorded if the athlete commits a foot fault or fails to get the ball in the service box. A foot fault occurs when the athlete steps on or over the service line.
- 3.8.7 Serve Advantage Court
 - 3.8.7.1 Same as serve to deuce court but from the left court to the advantage service box.
 - 3.8.7.2 Each athlete is given five attempts.
- 3.8.8 Alternating Groundstrokes with Movement
 - 3.8.8.1 The athlete begins one meter behind the center (T) of the service line. The feeder is on the other side of the net positioned halfway between the service line and the net. It alternates underhand tosses to the athlete's forehand and backhand sides. Each toss should land at a point which is both halfway between the service line and the net and halfway between the center service line and singles sideline. The athlete must be allowed to return to the center mark before feeding the next ball. Each athlete is given ten attempts.
 - 3.8.8.2 The athlete scores five points for hitting into either service box.
- 3.8.9 Final Score
 - 3.8.9.1 A player's final score is determined by adding together the scores achieved in each of the seven events which comprise the Individual Skills Competition.





3.9 Individual Skill Heat Sheet

ATHLETE NAME				M / F	Ball Feeder stands on opposite side of net, 2 meters from net.	ITF Approved Red Ball				
Delegation			Division #		CIRCLE THE POINTS ON EACH ATTEMPT					
SKILL	1st ball	2nd ball	3rd ball	4th ball	5th ball	TOTAL				
FOREHAND VOLLEYS										
Athlete Positioned at net. 2 PRACTICE/5 ATTEMPTS	0 5	0 5	0 5	0 5	0 5					
BACKHAND VOLLEYS										
Athlete Positioned at net. 2 PRACTICE/5 ATTEMPTS	0 5	-0 5	0 5	-0 5	0 5					
FH GROUNDSTROKES										
Athlete positioned at service line 2 PRACTICE/5 ATTEMPTS	0 5	0 5	0 5	0 5	0 5					
BH GROUNDSTROKES Athlete positioned at service line 2 PRACTICE/5 ATTEMPTS	0 5	0 5	0 5	0 5	0 5					
SERVES - DEUCE Athlete positioned at service line 2 PRACTICE/5 ATTEMPTS	0 10	0 10	0 10	0 10	0 10					
SERVES - AD Athlete positioned at service line 2 PRACTICE/5 ATTEMPTS	0 10	0 10	0 10	0 10	0 10					
ALTERNATING GROUNDSTROKES	1st ball	2nd ball	3rd ball	4th ball	5th ball					
10 ALTERNATING FH/BH	0 5	0 5	0 5	0 5	0 5					
Athlete positioned at service line	6th ball	7th ball	8th ball	9th ball	10th ball					
10 ALTERNATING FH/BH	0 5	0 5	0 5	0 5	0 5					
					GRAND TOTAL					





4. LEVELS

The following is a guide to levels designed to provide competition opportunities to athletes of all abilities. Competition events for Levels 2-Level 5 are; Singles, Doubles, Mixed Doubles and Unified Doubles.

4.1

Level 1	Individual Skills Competition	Individual Skills Heat Sheet	42' Court – Red ball
Level 2	Matchplay	ITN 10.1	42' Court – Red ball
Level 3	Matchplay	ITN 10	60' Court – Orange ball
Level 4	Matchplay	ITN 9	78" Court – Green ball (Yellow ball with green dot)
Level 5	Matchplay	ITN 8,7	78' Court – Yellow ball
Level 6	Matchplay	ITN 6,5,4	78' Court – Yellow ball

4.2 In Doubles play, both players should be rated at the same level. If not, the team must play at the level of the highest player. (Example: Level 4 and Level 5 players paired together must compete in Level 5 with the designated yellow ball and 78' ct) The combined singles rating will be used to division the team at the higher level.

4.3 References:

- 4.3.1 ITN Assessment <u>-http://www.itftennis.com/</u>
- 4.3.2 Levels Court Diagram -<u>http://media.specialolympics.org/soi/files/resources/Sports-Rules-</u> <u>Competitions/Tennis/Levels_court_diagrams.docx</u>

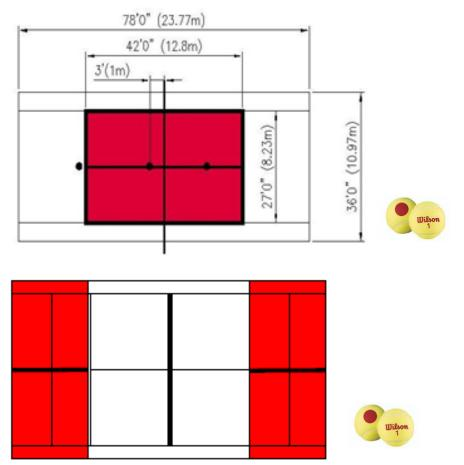
4.3.3 SO ITN Assessment Video

- 4.3.3.1 <u>https://vimeo.com/289520911/caff34e88b</u> how to prepare the court
- 4.3.3.2 <u>https://vimeo.com/289517598/a32620c8c1</u> level 4/5/6 hard court
- 4.3.3.3 https://vimeo.com/289519201/48bf99adf6 level 4/5/6 clay court
- 4.3.3.4 https://vimeo.com/289516053/0f0096b73e level 3 clay court
- 4.3.3.5 https://vimeo.com/289515397/89c2e66ba5 level 2 hard court
- 4.3.3.6 <u>https://vimeo.com/289514735/a615dc5d35</u> level 2 clay court





4.4 Level Court Diagram

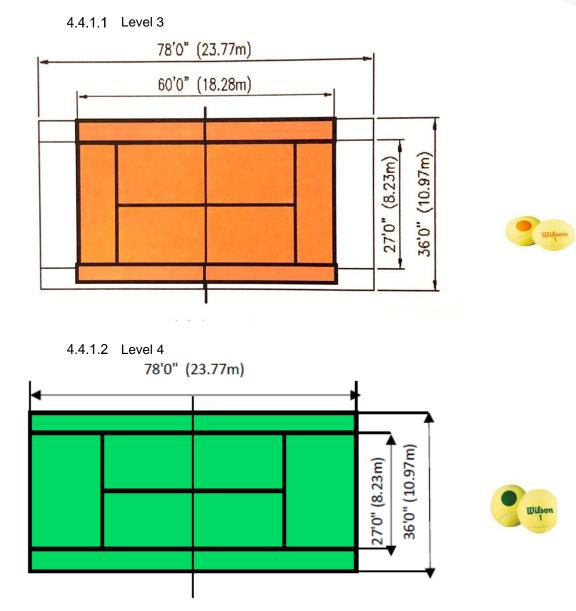


It's also possible to use the back part of the 78'x 36'court

Special Olympics

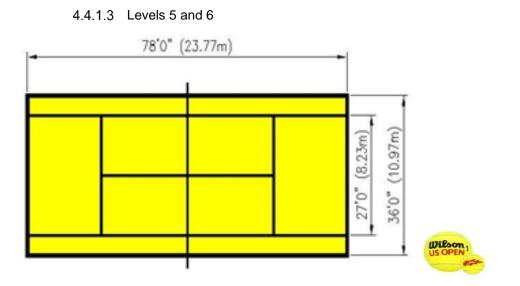












SO Promotional Video









5. ITN ASSESSMENT FORM 5.1 10.1 for Level 2

intern	alional term	iis Number - On Cou	irt Assessment for 10.1	what's your number?
Name:		Date of birth:		1 2 2
Assessor:		Date:		
	с	ourt size for this assessment -	Full court Service Box Only	
Groundstr	oke Consistency	Volley Consistency	Serve Consistency	
Stroke	# Score	Stroke # Score	Stroke # Score	9 9
orehand	1	Forehand 1	Right 1	
Backhand	2	Backhand 2	Left 2	International Tennis Number
orehand	3	Forehand 3	Right 3	
Backhand	4	Backhand 4	Left 4	This ITN Assessment was conducted in
orehand	5	Volley Depth Total	Serve Total	accordance with the guidelines set forth in
Backhand	6	and the second s		the Official ITN Assessment Guide. I
orehand	7	1 point for each volley and g	roundstroke in service box	hereby agree to its authenticity.
Backhand	8			
SS Depth To	tal	1 point for every serve in co	rrect service box	Signed by/behalf of the player
	10040	CORING		Signed by the assessor
T 40 39			24 23 22 21 20 19 18 17 16 15 Ti 18 19 21 26 32 39 45 52 61 76 S	
-	Signed by the	assessor		
Strokes	s Mobility	Total		
Total	Score	Score		
		0		
	mber of essments	New ITN Rating		

International Tennis Number - On Court Assessment for 10.1





Name: Assessor:									Date of Birth: Date: Venue:								Sex: M F							w	hat	's your nu					
GS Depth Volley Depth									GS Accuracy						1	Serve								ÍTN	5 6						
Stroke	#	Sc	ore	Stro	ke			#	Scon	e	Stroke				#	Score		Stroke			#	Ş	Score					7			
Forehand	1			Fore	ehand			1			Fore	ehand	DL		1			1st Box Wide 1										9			
Backhand	2			Bac	khand			2			Bac	khano	I DL		2			1st Box	(Wi	de	2				Int	erna	ational Tennis	Number			
Forehand	3			Fore	ehand			3			Fore	ehand	DL		3			1st Box	(Wi	de	3			Γ _τ	hic IT	NI /	\ccoccmo	at was con			
Backhand	4			Bac	khand			4			Bac	khano	I DL		4			1st Box	c Mic	ddle	4				This ITN Assessment was con- ducted in accordance with the						
Forehand	5			Fore	ehand			5			Fore	ehand	DL		5			1st Box	< Mic	ddle	5				guidelines set forth in the Offi-						
Backhand	6			Bac	khand			6			Backhand DL				6			1st Box Middle 6				cial ITN Assessment Guide. I hereby agree to its authenticity.									
Forehand	7			Fore	ehand			7		_[Fore	ehand	СС		7			2nd Box Middle 7													
Backhand	8			Bac	khand			8			Bac	khano	nd CC 8				2nd Box Middle 8					s	Signed by/behalf of the player:								
Forehand	9			Sul	o Tota	I					Fore	ehand	nd CC 9					2nd Box Middle 9													
Backhand	10			Co	nsiste	ncy	,				Backhand CC						2nd Box Wide 10					s	igned	by	the Asses	sor:					
Sub Total				Vo	ley D	epth	n To	otal	al			Forehand CC			11			2nd Box Wide 11													
Consistenc	у										Bac	khano	I CC		12			2nd Bo	хW	lide	12										
GS Depth T	otal								Sub To					ub Total				Sub Total						Stroke	_	Mobility	Total				
											Coi	nsist	enc	у				Consi	ste	ncy	/				Total		Score	Score			
Mobility T	able		Т	ime	S	ore					GS	Acc	urac	:y To	otal			Serve	То	tal											
T 40 39	38	37	36	35	34	33	32	31	30	29	28	27	26	26 25 24 23		22	2 21	20	1	9 18	17	16	15		Nur	nber of	New ITN				
S 1 2	3	4	5	6	7	8	9	10	11	12	12	14	15	16	18	19	2'	21 26 32 39 45 5		52	61	76 A		Assessments		Rating					
Score (F)	57-	79	80	-108	109	-14	0	141-	171	17	72-205		206-	230	231	-258	2	259-303		304-344			45-43	0							
Score (M)	75-:	104	10	5-139	140	-17	5	176-	76-209 21		10-244		245-268		269	269-293		294-33	7	338-362			63-43	0	Circle players ITN level after						
ITN IT		10	п	FN 9	П	N 8		ITN	17	г	ITN 6		ITN 5		п	N 4		ITN 3		П	FN 2		ITN 1		completing the Assessment						

International Tennis Number — On Court Assessment

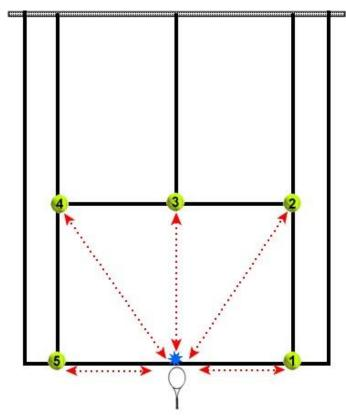
5.2 ITN Assessment for Levels 3, 4, 5 and 6





5.3. Mobility Test For All Levels





Maximum Possible = 76 Points

Mobility Assessment This assessment measures the time it takes a player to pick up five tennis balls and return them individually to a specified zone.

The score is recorded in seconds.

Points are awarded based on the time it takes to complete this task.

The faster a player completes the task the more points are awarded.

Procedure:

Place a tennis racquet with the head of the racquet just behind the centre mark in the middle of the baseline. The handle of the racquet is pointed towards the back fence as shown in the diagram.

Position 5 balls on the court as shown in the diagram.



Mobility Table



Exa	Example: The faster the time, the more points are allocated. <mark>22 SECONDS = 21 POINTS</mark>																									
т	40	39	38	37	36	35	34	33	32	31	30	29	28	27	26	25	24	23	<mark>22</mark>	21	20	19	18	17	16	15
s	1	2	3	4	5	6	7	8	9	10	11	12	12	14	15	16	18	19	<mark>21</mark>	26	32	39	45	52	61	76