

STEP 1

- Go to the registration homepage by typing <u>learn.specialolympics.org</u> into your internet browser*
- Select the "Register" button
- *Google Chrome, Mozilla Firefox, or Internet Explorer is required to use the Online Learning Portal*



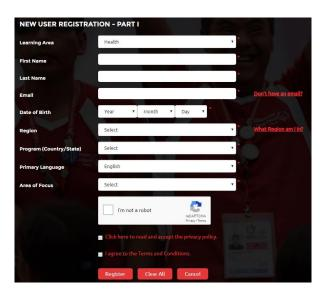
STEP 2

Your screen will redirect you to "New User Registration- Part I"
Select the Learning Area "Health"

Learning Area	Health		•

STEP 3

- Complete the other fields as directed
- Note Red Asterisk * fields are required
- Be sure to select the Area of Focus "Health Professional" or "Other" and then select your role



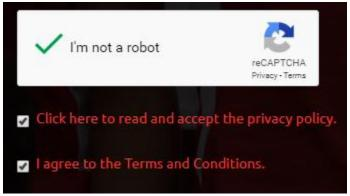
•

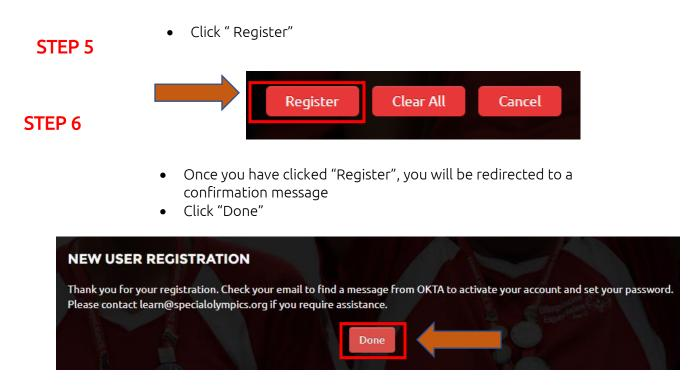
Area of Focus	Other
Role	Select Role
6	



STEP 4

• Once you have responded to the fields in "New User Registration- Part I" check the "I am not a robot" box and check the boxes to agree to the Privacy Policy and Terms and Conditions





*Some users will need to wait up to 48 hours for account approval

Creating Your Special Olympics Online Learning Account and Navigating to the Coronavirus Course



STEP 7

- To confirm your account, login to the email you used to register *
- You will receive an email from the sender "Okta" with the subject "Welcome to Special Olympics", as seen below
- Click this email

📄 ☆ SO Learning Portal	New Course Assigned! - Dear At
🗌 📩 SO Learning Portal	New Course Assigned! - Dear At
🗌 📩 SO Learning Portal	New Course Assigned! - Dear A1
🗌 📩 SO Learning Portal	New Course Assigned! - Dear At
🗌 🚖 Okta	Welcome to Special Olympics! -

STEP 8

- Once inside the email sent by "Okta", click the green "Activate" button to activate your account
- You will be redirected to the homepage

Welcome to Special Olympics!
Hi Athena,
Special Olympics is using Okta to manage access to web applications.
Your system administrator has created a Special Olympics user account for you.
Click the following link to activate your Special Olympics account:
Activate Special Olympics Account
This link expires in 30 days.

STEP 9

- Once on the Learning Portal Homepage, <u>learn.specialolympics.org</u>, click login
- Login with your email and password

Online Lear	ning Po	ortal
Register	Login	



To Navigate to the Coronoavirus Course:

STEP 1

Click the "Catalogue" tab

MY LEARNING	CATALOGUE	TRAINING HISTORY	EXTERNAL LEARNING
-------------	-----------	------------------	-------------------

STEP 2

Find the Coronavirus (COVID-19 Course) under the Course Catalog

STEP 3

Click "Play"



STEP 4

Click "Access" or "Play" to begin the course

